### IRIS DATABASE: MEMBERS LISTED IN DECEMBER 2023 ILLUSTRATED STATISTICAL REPORT

Marie-Françoise DELVAL, database manager for CECA members

#### IRIS is the ICOM membership database.

IRIS is the Salesforce Customer Relationship Management (CRM) tool implemented for the General Secretariat, which manages ICOM members from their application to the payment of their membership, including their data, affiliation to an International Committee and their personal IRIS account.

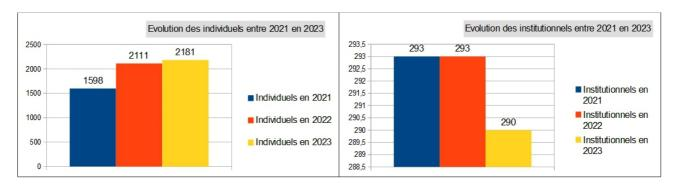
From the CECA's IRIS database, and at the President's request, the administrator can sort the data to group together targeted information over 1 or more years, on regions, countries, languages, types of members, their contact details and their institution. These extracts can be downloaded and used in Excel files.

This enables the manager to carry out statistics and thematic research for the organisation of the CECA's activities.

This also makes it possible to check that members are up to date with their subscriptions and their rights within ICOM and the International Committee (elections, voting, etc.).

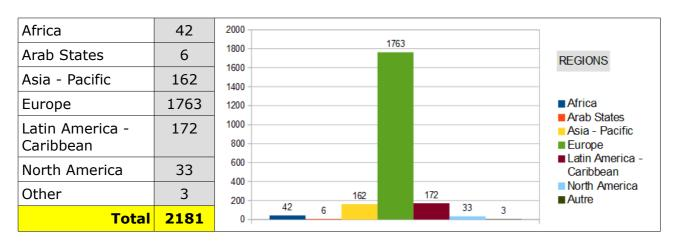
If there are any problems with a member's data, I inform the committee chair so that she can inform the ICOM General Secretariat.

# Comparison of individual and institutional members between 2021 and 2023



The figures are for members (individual and institutional) who are <u>up to date with</u> their membership fees in <u>December 2023</u>. Those awaiting payment and non-members (unpaid subscriptions for several years) are not included. (\*)

## Individual members listed in the IRIS database in December 2023, by region



### Individual countries by region

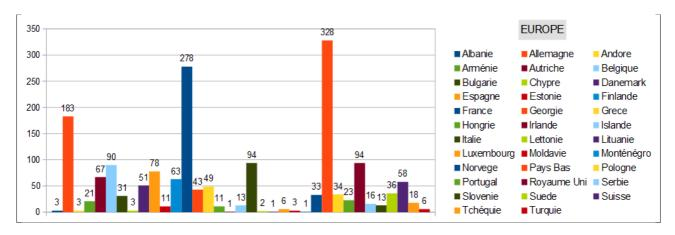
#### **AFRICA**

Benin	1	16-				15				AFRIQUE
Botswana	1	14 -			_					
Burkina Faso	4	12-								■ Benin ■ Autre
Ivory Coast	15	10-						10		Sénégal
Kenia	2	8 -								■ Togo
Senegal	2	6-								■ Cote d'Ivoire
Togo	2						4			Botswana
Zambia	10	4-		2	2				2	■ Burkina Faso
Other	1	2-	1 1							■ Zambie ■ Kenya
Total	38	0 -								■ Nellyd

#### **LATIN AMERICA AND THE CARIBBEAN**

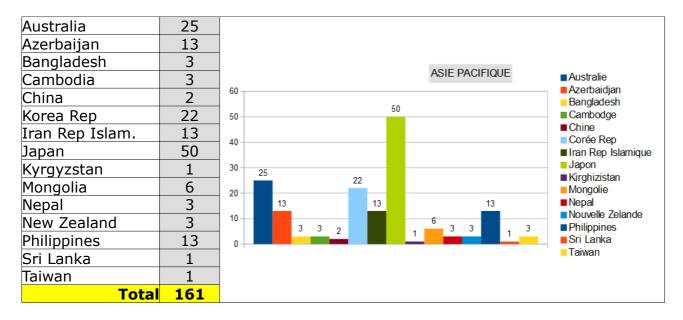
Argentina	14			
Brazil	67			
Chile	6		Amérique Latine et Caraîbes	■ Argentine
Colombia	6	80		■ Brésil
Costa Rica	7	70	67	Chili
Cuba	2	60		■ Colombie
Ecuador	1			■ Costa Ric
Guatemala	3	50		■ Cuba ■ Equateur
Haiti	5	40		■ Equateur
Mexico	23	30		■ Haiti
Panama	7	20 - 14	23	Mexique
Peru	9	14		■ Panama
Salvador	5	10	6 6 7 2 1 3 5	■ Perou ■ Salvador
Uruguay	8	0		■ Uruguay
Total	163			_ =97

#### **EUROPE**



Albania:3	Germany: 183	Andore: 3	Armenia: 21	Austria: 67	
Belgium: 90	Bulgaria: 31	Cyprus: 3	Denmark: 51	Spain: 78	
Estonia: 11	Finland: 63	France: 278	Georgia: 43	Greece: 49	
Hungary: 11	Ireland: 1	Iceland: 13	Italy: 94	Latvia: 2	
Lithuania: 1	Luxembourg: 6	Moldova: 3	Montenegro: 1	Norway: 33	
Netherlands: 328	Poland: 34	Portugal: 23	U-K: 94	Serbia: 16	
Slovenia: 13	Sweden: 36	Switzerland: 58	Czech Repub.: 18	Turkey: 6	
			Total	1765	

#### **ASIA PACIFIC**

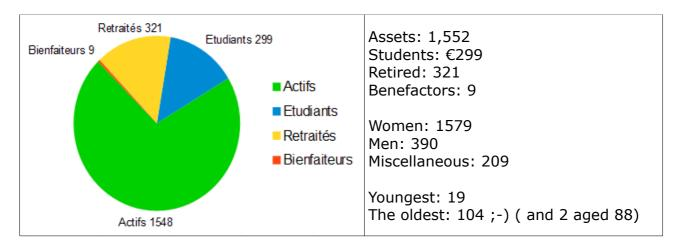


#### **NORTH AMERICA** by country / Canada: **33**

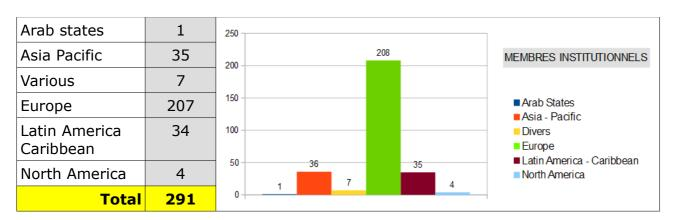
**United States of America**: no CECA member for the United States of America, because in the official list communicated by the SG of ICOM, none is up to date with its 2023 subscription. As a result, at the end of this year, the CECA does not have the USA as a country in the North America region.

The same goes for Venezuela in the Latin America and Caribbean region.

#### Some figures on individual members :



## Institutional members listed in the IRIS database in December 2023, by region



<sup>\*</sup> In the event of any errors in the figures, please send us the exact information, which we will pass on to the ICOM General Secretariat department responsible for managing the IRIS database. They will check the figures and make any necessary changes and updates.

<mfdelval[at]gmx.fr>